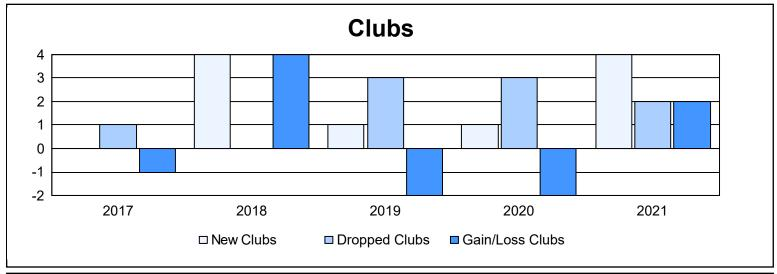
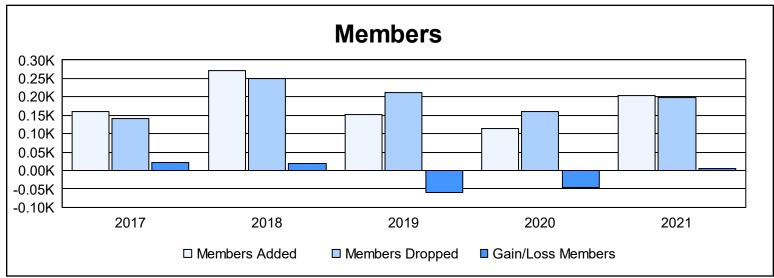
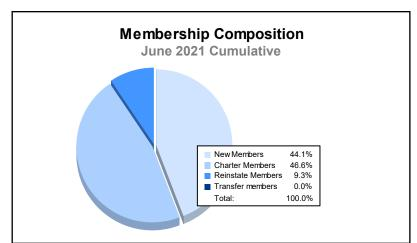
District 14 G

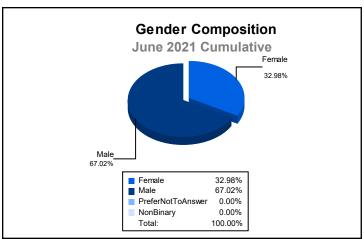
As of June 2021 Cumulative

Year	New Clubs	Dropped Clubs	Gain/ Loss Clubs	New Members	Charter Members	Reinstate Members	Transfer Members	Total Member Added	Total Members Dropped	Gain/ Loss Members
2016-2017	0	1	-1	149	0	8	4	161	140	21
2017-2018	4	0	4	154	105	5	7	271	251	20
2018-2019	1	3	-2	112	24	7	10	153	212	-59
2019-2020	1	3	-2	92	17	2	2	113	160	-47
2020-2021	4	2	2	90	95	19	0	204	198	6
Average	2	2	0	119	48	8	5	180	192	-12









MBR0065 Page 2 of 2 11/15/2021 2:32:04AM